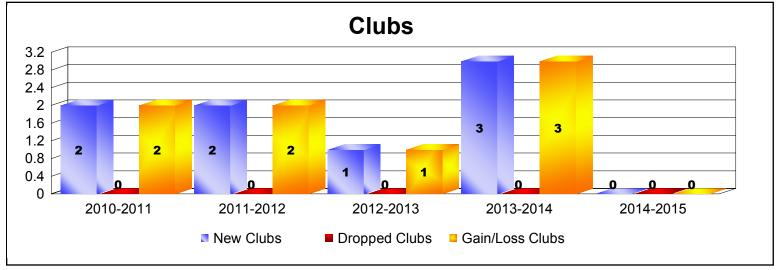
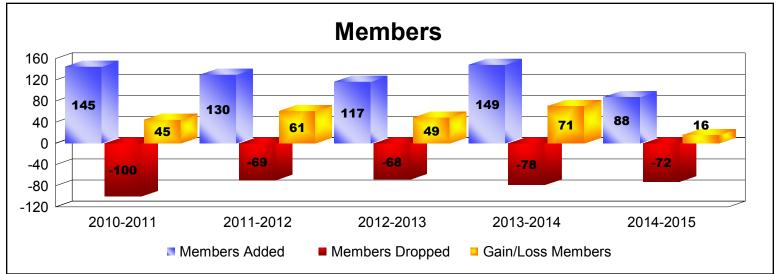
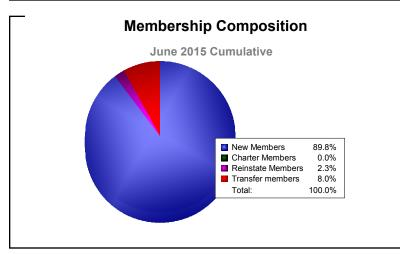
District 111NW

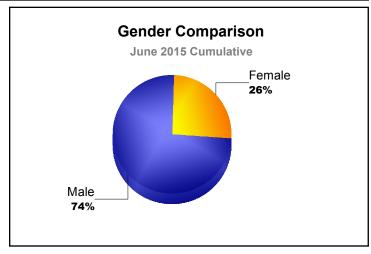
As of June 2015 Cumulative

Year	New Clubs	Dropped Clubs	Gain/ Loss Clubs	New Members	Charter Members	Reinstate Members	Transfer Members	Total Member Added	Total Members Dropped	Gain/ Loss Members
2010-2011	2	0	2	83	40	15	7	145	-100	45
2011-2012	2	0	2	81	43	1	5	130	-69	61
2012-2013	1	0	1	92	20	0	5	117	-68	49
2013-2014	3	0	3	81	62	0	6	149	-78	71
2014-2015	0	0	0	79	0	2	7	88	-72	16
Average	2	0	2	83	33	4	6	126	-77	48









MBR0065 Page 1 of 1 7/23/2015 9:11:17AM